

**CSIDE** special models



Prices valid until revoked.

Selling prices in EUR incl. 25,0 % VAT.

**CSIDEPOOLS.EU** 



Page of · Selling prices in EUR incl. 25 % VAT






# **CSIDE** special models

# Article included

• Equipment package



# **CSIDE 37 L + SHALLOW WATER ZONE**

Dimensions inside:

4,10 x 3,70 x 1,27 m

silver arev

21.187 EUR

CS37FL-FWZ124

papyrus

21.187 EUR

CS37FL-FWZ108

Granicite stone grey

22.810 EUR

CS37FL-FWZ122

Mosaic tiled

36.996 EUR

CS37FL-FWZ130

| Accessories  | CSIDE 37 L + SHALLOW WATER ZONE |
|--|---------------------------------|
| Equipment package  |                                 |
| Aqua Fun 4.0   | <b>5.725 EUR</b> CS600003300    |
| Cascade "Maine"  | <b>2.684 EUR</b> CS600003001    |
| Cascade "Cube"   | <b>3.550 EUR</b> CS600003200    |
| Spa-Massage-Pak  | <b>2.358 EUR</b> CS600007000    |
| 4 x vertical inlets  | <b>593 EUR</b> CS600004001      |
| Other  | CSIDE 37 L + SHALLOW WATER ZONE |
| Manual vacuum cleaner  | <b>231 EUR</b> 7010003          |
| Suction fitting d130   | <b>221 EUR</b> CS4205010        |
| Bottom outlet, elbow 90°                                       | <b>273 EUR</b> 4205110          |
| Spare cartridge  | <b>79 EUR</b> L817-3501         |
| Inlet fitting 1 1/2"   | <b>310 EUR</b> 3133121          |
| Piping material  | <b>252 EUR</b> CS600040010      |
| surface care set   | <b>147 EUR</b> 6451010          |
| water care set HTH   | <b>263 EUR</b> CS600030050      |
| Coping   | CSIDE 37 L + SHALLOW WATER ZONE |
| Copng stones Granite,<br>grey for CS 37+ shallow<br>water zone | <b>4.711 EUR</b> CS370040130    |
| Dekor-Fliesen für<br>CSide37L mit<br>Wetlounge                 | <b>1.964 EUR</b> CS370001160    |

| Technical equipment  | CSIDE 37 L + SHALLOW WATER ZONE |
|--|---------------------------------|
| Technique shaft XL   | <b>1.943 EUR</b> CS600002001    |
| Technical package for half-year use  | <b>1.765 EUR</b> CS600002210    |
| Heat pump HKR 6 kW   | <b>1.865 EUR</b> CS600010004    |
| Technique shaft XXL,<br>incl. preparation for<br>dosing system (dosing<br>system not included) | <b>2.679 EUR</b> CS600002003    |
| Terminal for Spatouch display  | <b>462 EUR</b> CS600060020      |
| Surcharge for electric heater 9 kW   | <b>1.155 EUR</b> CS600008020    |
| Technical package with<br>Spatouch-display   | <b>3.519 EUR</b> CS600002225    |
| Lighting   | CSIDE 37 L + SHALLOW WATER ZONE |
| WetLounge lighting in warm white   | -                               |
| WetLounge lighting in RGB  |                                 |
| Surcharge for 1x LED RGB light   | <b>956 EUR</b> CS600006011      |
| Surcharge for 2 x LED RGB light  | <b>2.059 EUR</b> CS600006111    |
| Additional underwater light LED warm white   | 893 EUR<br>CS600005111          |
| Freight  | CSIDE 37 L + SHALLOW WATER ZONE |
| Surcharge for fixed date (day) delivery  | <b>205 EUR</b> CS920000140      |
| Surcharge for delivery by a curtainsider   | <b>205 EUR</b> CS920000150      |



### **Equipment package**

incl. preinstalled equipment package consisting of

- · 1 skimmer, incl. filter cartridge and skimmer basket
- · 1 inlet jet 105, R 1 1/2"" 4 x 8 mm, V4A
- · 1 winter plug for inlet jet 105 (delivered separately)
- · 1 safety overflow fitting WP 133
- · 1 underwater light LED warm white
- · 1 transformer 100 VA and 1 deck box (delivered separately)

incl



# Aqua Fun 4.0

### 4-jet flow & massage system (second technique shaft required)

The four jet nozzles of the Aqua-Fun 4.0 bring a strong current into the water. Furthermore, individual body parts can be massaged selectively. consisting of:

- · 4 Turbojet-Slimline massage-nozzles
- · Jet pump 2,6 kW / 400V
- · 1 pneumatic switch with 10 m PN hose
- $\cdot$  PN switch box 400 V with contactor up to 2 kW ( 4 6A )
- · 2 suction fittings polished

ATTENTION: The jet pump must always be installed below the water level. Please also note that you need an additional technique shaft for this pump.

### 5.725 EUR



### Cascade "Maine"

Cascade "Mini V4A" consisting of:

- 1 x stainless steel cascade Mini V4A
- 1 x 1 jet pump 1,0 kW 230 V with PN switch box
- 1 x pneumatic switch with 5 m PN hose
- 2 x suction fittings

(pump is delivered either lose or installed in the optional technique shaft)

Note: without PN switch in combination with technical package with Spa Touch display

# 2.684 EUR

Technical equipment required





### Cascade "Cube"

### V4A stainless steel cascade with push button in the pool

- 1 x cascade "Cube" (delivered separately)
- $1\ x$  pneumatic switch 107/1 V4A (mounted) with 10 m PN hose and 10 m protective hose (delivered separately)
- 1 x jet pump with PN switch box
- 2 x suction fittings with stainless steel cover (mounted)

Note: without PN switch in combination with technical package with Spa Touch display

### 3.550 EUR

Technical equipment required

# Spa-Massage-Pak

- 2 x Turbojet-Slimline massage-nozzles for the lower back
- 4 x Microjet-Slimline massage-nozzles for neck and shoulders
- 2 x suction fittings, polished
- 1 x pneumatic switch with 5 m PN hose
- 1 x jet pump 230 V with PN switch box

(pump is delivered either lose or installed in the optional technical shaft)

Note: without PN switch in combination with technical package with Spa Touch display

### 2.358 EUR

Technical equipment required

### 4 x vertical inlets

- installed in the entry area
- including 4 B141x winter plugs, 28/35 x 35 mm



# Manual vacuum cleaner

### **PVC** blue

Remove the dirt from your CSIDE with light manual pumping movements. With removable, very fine filter, which can be easily rinsed out.

Total length: 148 cm Colour: PVC-blue Suction width: 8 cm

231 EUR



# Suction fitting d130

(only needed additionally if you want to connect a sand filter)

- · straight wall duct
- $\cdot \ \text{polished stainless steel}$
- $\cdot$  hair safe according to DIN 13451
- $\cdot$  Qmax = 8.1 m<sup>3</sup>/h

**221 EUR** 



(only required if you want to empty the basin completel)

· Red brass 11/2" f





# Spare cartridge

Spare cartridge for cartridge filter

**79 EUR** 

# Inlet fitting 1 1/2"

red brass wth plastic face plate, black or white

310 EUR



PICTURE COMING SOON

# Piping material

for connecting the pool and technical shaft or heat pump

25m flexible hose, 50 mm

4 x reduction, 90°, 50 f/m

4 x elbow, 90° 2 x socket, 50 x 50 f/m

1 x Tangit cleaner 125 ml

1 x Griffon PVC glue WDF-05

252 EUR

# surface care set

For the ideal treatment of the pool surface

### Consisting of:

1 each of Pool Finish, Gel Edge Cleaner, Antigilb, stainless steel polish, gloves, microfibre cloth polishing cloth, polishing set, sponge, care instructions for swimming pools (Technical Info SB 9) 4 x each 1000-, 2000-grit wet sandpaper and 800-grit sandpaper



# water care set HTH

consisting of:

1 x Lovibond pool tester

1 x HTH pH-Plus 5 kg

1 x HTH Briquettes 7 g, 2.5 kg inorganic UN-1748,

Calcium hypochlorite, mixture, dry, 5.1, III, (E),

1 x HTH - pH Minus 5 kg

1 x HTH - Alkanal 5 kg

1 x Chlorine doser "Swim"



# Copng stones Granite, grey for CS 37+ shallow water zone

Coping stones with overhanging nose Dimensions: 60x60x6/3, mottled surface

4.711 EUR

# Dekor-Fliesen für CSide37L mit Wetlounge

aus Ezarri Glasmosaik, werkseitig angebracht und verfugt

Oberhalb der Rollladenauflaufkante, Höhe 21cm

1.964 EUR

# **Technical equipment**



# Technique shaft XL

### incl. cover 1064 x 726 x 650 mm

Technique shaft XL

incl. cover 1064 x 726 x 650 mm

technical package, installed in technique shaft, consisting of:

- technique shaft XL

incl. inspection platform, shaft drain and cable bushing (article only available in connection with a technical package)

#### Note

Technique shafts must ALWAYS be installed below water level.

Please note that the technology mounted in the shaft ALWAYS needs to be installed below the water level.

### 1.943 EUR

Technical equipment required



# Technical package for half-year use

# Technical equipment with filter pump and bypass for a heat pump

This technical package can be used from spring to autumn. The pool is heated by an optional heat pump. When the outside temperature is above 10°C, the water can be heated up to 28°C.

The distance between pool and equipment should not exceed 5 m. Technical package can also be installed above water level.

Technical equipment mounted on a pallet consisting of:

- · Self-priming filter pump 0.75 kW-230 V
- · Check valve for filter pump
- · Bypass for an optional heat pump
- $\cdot$  Filter pump control mounted on inspection platform
- · Connected load: 1 x 16 Ampere 230 V
- · Size 120 cm x 80 cm (length x width)

# 1.765 EUR



### Heat pump HKR 6 kW

# For the heating of your C-SIDE

Dimensions: 790 x 33 0x 580 mm

Weight: approx. 36 kg

Hydraulic connection adhesive screw connection d 50

Performance data:

Heat output A 15°/W 26° = 4,25kW Heating capacity A 26°/W 26° = 6 kW Cooling capacity approx. 4kW Power consumption approx. 1.04 kW

Current consumption nominal 5A, fuse 16A C (slow blow)

Water flow rate > 2,3m3

Pressure loss heat exchanger kPa=2,4 Volume level in 10/1 mtr. approx. 38/50 dB(A)

Functionality starting at an outdoor temperature of 10 degrees.

1.865 EUR



# Technique shaft XXL, incl. preparation for dosing system (dosing system not included)

incl. cover (1600 x 900 x 670 mm)

technical package, installed in technique shaft, consisting of:
- technique shaft XXL incl. inspection platform, shaft drain and cable bushing

(article only available in connection with a technical package)

Note:

Technique shafts must ALWAYS be installed below water level.

2.679 EUR

# **Terminal for Spatouch display**

stainless steel, ground surface

height: 1.000 mm

462 EUR

Technical package with Spatouch-display required



# Surcharge for electric heater 9 kW

total capacity: 3 kW + 9 kW

Upgrade for the technical package with Spatouch-display with a stronger electric heater, that allows to heat up the water more quickly.

Preinstalled on the technical package

Connected load:  $1 \times 16$  Ampere - 230 V,  $1 \times 16$  Ampere - 400 V An insulating pool cover is required to heat up the pool efficiently.

1.155 EUR

Technical package with Spatouch-display required



# Technical package with Spatouch-display

### with frost protection, suitable for winter use

Technical equipment designed for automatic year-round use. The pool is heated by the electric heater. The distance between pool and equipment should not exceed 5 m.

Technical equipment mounted on a pallet consisting of:

- $\cdot$  Self-priming filter pump 0.75 kW-230 V
- · Pool-Control with Spatouch-display and temperature control and remote control (Spa touch-display and IR-receiver are delivered separately)
- $\cdot$  electric heaters 230 V, 1 x 3 kW / 1 x 2 kW
- · connected load: 2 x 16 Ampere

### Note:

max. water temperature: 32°C for colours papyrus, silver grey and

granicite stonegrey

max. water temperature: 38°C for mosaic tiled pools

### 3.519 EUR



# WetLounge lighting in warm white

- $\cdot$  2 x LED underwater lights, warm white
- $\cdot$  2 x deck box (KU)

on request

# WetLounge lighting in RGB

- $\cdot$  2 x LED underwater lights RGB
- · 2 x deck box (KU)

on request

# Surcharge for 1x LED RGB light

# **Coloured LED light**

1 x underwater light LED RGB (HT) with DMX control box and remote control



# Surcharge for 2 x LED RGB light

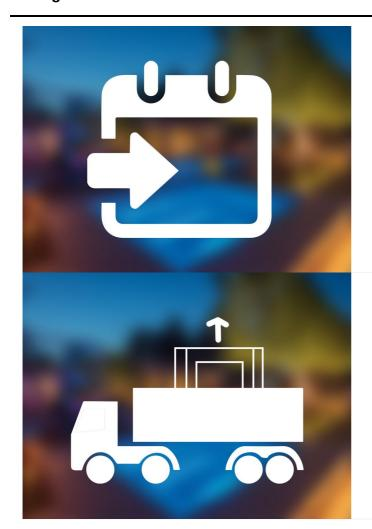
# **Coloured LED light**

2 x underwater light LED RGB (HT) with DMX control box and remote control and second deck box (KU)  $\,$ 

2.059 EUR

# Additional underwater light LED warm white

1 x underwater light LED warm white (HT), transformer 100 VA and second deck box (KU)  $\,$ 



# Surcharge for fixed date (day) delivery

Delivery to the dealer


205 EUR

# Surcharge for delivery by a curtainsider

# crane unloading on site

Forwarding truck is to be opened at the top. This allows a crane to lift the pool out of the truck.

# **C-SIDE REFERENCES**



# YOUR C-SIDE DEALER



# Partner Line

Geithus Næringspark, Gravfossveien 1 3360 Geithus +4791651309 roy.paulsen@partnerline.no